

| E9C007 | | | |
|-------------|-------------|---------|------|
| base number | Color | Finish | Lens |
| | Tomporatura | Ontions | 0-4: |

1.To build a product code in our configurator select the specify button on the base model # product page

2. To build a manual product code on this datasheet choose from the options listed below in blue font and add the suffix to the base model #

GENERAL

| Series: Mini Special | |
|----------------------------|--|
| Brand: Platek | |
| Division: Exterior | |
| Mounting Type: Surface | |
| Mounting Location: Ceiling | |
| Subcategory: Downlight | |

| Mounting Type: Surface |
|---|
| Mounting Location: Ceiling |
| Subcategory: Downlight |
| PHYSICAL |
| Shape: Rectangle |
| Length (mm): 200 |
| Length (in): $7\frac{7}{8}$ |
| Width (mm): 100 |
| Width (in): 3 ¹⁵ / ₁₆ |
| Height (mm): 100 |
| Height (in): 3 15/16 |
| Light Distribution: Direct |
| Diffuser: Clear tempered glass / Diffused Sandblasted Glass |
| Fixture Finish: BLK / WHI / GRY / COR / ANT / BRZ |
| Fixture Material: Aluminum Die Cast |
| ELECTRICAL |

| ELECTRICAL |
|---|
| Lamp Type: LED |
| Input Wattage (W): 11 |
| Total Output Wattage (W): 8 |
| Dimming: Non-Dimmable |
| Driver Included: Yes |
| Driver Location: Integrated |
| Driver Type: Constant Current - 120Vac |
| Driver Class: Class 2 |
| Input Voltage (V): 120 - 277 |
| Constant Current (MA): 700 |
| Upon Request: (Not included - see components [IP65 or higher enclosure to be supplied by others]) Remote: 0-10Vdc dimming / |

| enclosure to be supplied by others]) Remote: 0-10vdc dimming / | | |
|--|--|--|
| Integral: Phase dimming 120Vac / Non-dimming 120/277Vac | | |
| LED | | |
| Color Temperature (°K): 3000 / 4000 | | |
| Max. Delivered Lumen (lm): 770 / 800 | | |
| Nominal Lumen (lm): 1040 / 1080 | | |
| CRI: >80 CRI | | |
| Lamp Life (hrs): 60000 | | |
| OPTICAL | | |
| Optic°: Transparent / Diffused | | |
| | | |

| RATINGS AND CERTIFICATIONS | |
|--|--|
| Certified By: Certified for North American Standards | |
| IP rating: IP65 | |
| IK Rating: IK05 | |
| Bug Rating: B1 U1 G0 | |

| PROJECT | |
|-----------|--|
| ТҮРЕ | |
| SPECIFIER | |
| QUANTITY | |
| DATE | |





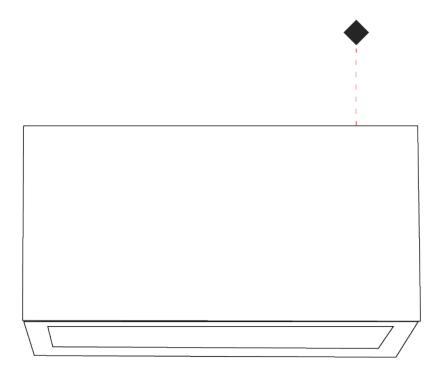
100mm 3 15/16" 100mm 3 15/16"





E9C007-

| PROJECT |
|-----------|
| ТҮРЕ |
| SPECIFIER |
| QUANTITY |
| DATE |







E9W020-

base number

Temperature Options

1.To build a product code in our configurator select the specify button on the base model # product page

2. To build a manual product code on this datasheet choose from the options listed below in blue font and add the suffix to the base model #

GENERAL

| Series: Mini Special | |
|--------------------------|--|
| Brand: Platek | |
| Division: Exterior | |
| Mounting Type: Surface | |
| Mounting Location: Wall | |
| Subcategory: Wall Effect | |

| Mounting Location: Wall |
|---|
| Subcategory: Wall Effect |
| PHYSICAL |
| Shape: Rectangle |
| Length (mm): 200 |
| Length (in): 7 1/8 |
| Height (mm): 100 |
| Depth (mm): 100 |
| Height (in): 3 15/16 |
| Depth (in): 3 15/16 |
| Light Distribution: Direct / Indirect |
| Weight (kg): 1.6 |
| Weight (lbs): 3.53 |
| Diffuser: Clear tempered glass / Diffused Sandblasted Glass |
| Fixture Finish: BLK / WHI / GRY / COR / ANT / BRZ |
| Fixture Material: Aluminum Die Cast |

ELECTRICAL

| Lamp Type: LED |
|--|
| Input Wattage (W): 21 |
| Total Output Wattage (W): 16 |
| Dimming: Non-Dimmable |
| Driver Included: Yes |
| Driver Location: Integrated |
| Driver Type: Constant Current - 120Vac |
| Driver Class: Class 2 |
| Input Voltage (V): 120 - 277 |
| Constant Current (MA): 700 |
| Upon Request: Remote: 0-10Vdc dimming / Phase dimming / Non- dimming 120/277Vac |
| |

LED

| Color Temperature (°K): 3000 / 4000 | |
|--|--|
| Max. Delivered Lumen (lm): 1770 / 1840 | |
| Nominal Lumen (lm): 2080 / 2160 | |
| CRI: >80 CRI | |
| Lamp Life (hrs): 60000 | |
| | |

OPTICAL


Optic°: 2 Openings

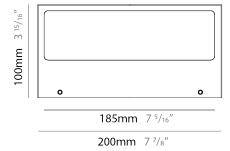
RATINGS AND CERTIFICATIONS

| Tax med and elicinite and elic | |
|--|--|
| Certified By: Certified for North American Standards | |
| IP rating: IP65 | |
| IK Rating: IK05 | |

| PROJECT | |
|-----------|--|
| ТҮРЕ | |
| SPECIFIER | |
| QUANTITY | |
| DATE | |





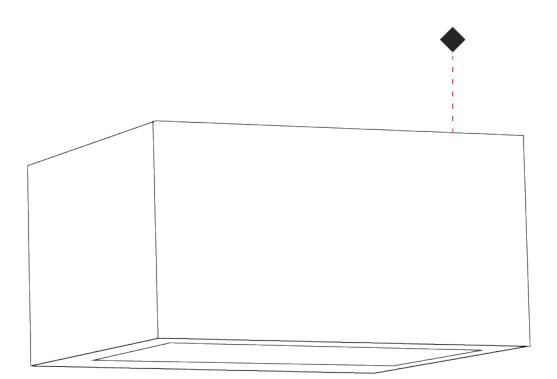






E9W020-

| PROJECT | | |
|-----------|--|--|
| TYPE | | |
| SPECIFIER | | |
| QUANTITY | | |
| DATE | | |







MINI SPECIAL

| PROJECT | |
|-----------|--|
| TYPE | |
| SPECIFIER | |
| QUANTITY | |
| DATE | |

Fixture Finish













Digital: Not all screens are calibrated the same, and therefore, colors will appear differently between screens. **Physical:** When texture is involved, there will be variations in color, character and tone within a product series and between product families.





MINI SPECIAL

| PROJECT |
|-----------|
| ТҮРЕ |
| SPECIFIER |
| QUANTITY |
| DATE |

LEGEND

| <u></u> | floor-mounted | ¥ | pivotable | * | special LED (upon request) RGB, RGBW, tunable, gold+, meat+, art+, fashion+ |
|---------------|--|----------|--|------------|--|
| 7 | wall and ceiling: recessed and surface mounted | C | rotating | 0 | warm dim / natural dimming LED |
| \uparrow | ceiling-mounted and wall-mounted | Œ | illuminate tilted | 0 | rechargeable battery powered |
| \rightarrow | wall-mounted | I | color of suspension cable | THESE | fixture with natural vivid LED (upon request) |
| Y | omni-directional light distribution | 1 | length of suspension cable | CRI | color rendering index |
| À | direct light distribution | Δ | reflector degree selection | (K) | color temperature |
| | direct/indirect light distribution | s s | super spot | LM | lumen (luminous flux) |
| lacksquare | indirect light distribution | * | lens | ₩ | efficacy (lumens per watt) |
| | asymmetric light distribution | 8 | lens pack | UGR | Unified Glare Rating (UGR) range from 5-40 |
| Ā | aura light distribution | 0 | shine ring | * | marine grade (AISI 316 stainless steel) |
| R | round wall or ceiling cut-out | \odot | integrated shine ring with diffuser | 30 | walk on |
| Z) | square wall or ceiling cut-out | | free individual colors 01-29 | ② | drive on |
| 4 | the supplied jig specifies the cutout dimensions | Ċ | individual colors: 00 (free of charge), 01-25 (extra charge) | DSC | Dark Sky Compliance |
| □+ ,* | minimum distance (meters) lamp - object | ♦ | luminaire part to be colored (F1) | Ġ | Americans with Disabilities Act (less than 4" off the wall located between 27"-84" from floor) |
| $\hat{\pm}$ | recessed depth | | luminaire part to be colored (F2) | | lamp protected against explosion |
| 1 | ceiling thickness in mm | | luminaire part to be colored (F3) | | blown glass using traditional methods by master glass blower |
| 1 | ceiling thickness selection | | luminaire part to be colored (F4) | ● ⑨ | acoustic material |
| | dimmable DP (phase), DV (0-10V), DD (dali), DS (step-dim) | • | luminaire part to be colored (F5) | | protection class l, protection insulation |
| - L | included or excluded LED driver/transformer/ control gear | • | color of 3-circuit adaptor | | protection class II, protection insulation |
| ४ | separately switchable | \odot | indirect diffuser | . . | ETL Certified to UL and CSA Standards |
| 9 | sensor | O | direct diffuser | c (Մ) սո | UL Certified to UL and CSA Standards |
| | remote control | 1 | ball-proof (upon request) | ® : | CSA Certified to UL and CSA Standards |
| J | available upon request | O | accessory | Z | Certified for North American Standards |

IP RATING

| IP20 | protected against ingress of solid bodies greater than 12.5mm (finger) |
|------|---|
| IP33 | protected against ingress of solid bodies greater than 2.5mm protected against sprays of water up to 60 degrees from the vertical (rain) |
| IP40 | protected against ingress of solid bodies greater than 1mm (wire) no protection against the ingress of moisture |
| IP43 | protected against ingress of solid bodies greater than 1mm (wire) protected against sprays of water up to 60 degrees from the vertical (rain) |
| IP44 | protected against ingress of solid bodies greater than 1mm (wire) protected against water splashed from all directions |
| IP54 | protected against limited ingress of dust (wet rooms/covered outdoor areas) protected against water splashed from all directions |
| IP65 | protected against ingress of dust protected against jets of water |
| IP66 | protected against ingress of dust protected against powerful jets of water or heavy seas |
| IP67 | protected against ingress of dust protected against immersion of water between 15cm - 1m for 30 minutes |
| IP68 | protected against ingress of dust protected against immersion of water under pressure for long periods |

IK RATING

above the surface)

| | above the surface) |
|------|--|
| IK03 | protected against 0.35 joules impact (equivalent to 0.25kg mass dropped from 140mm above the surface) |
| IK04 | protected against 0.5 joules impact (equivalent to 0.25kg mass dropped from 200mm above the surface) |
| IK05 | protected against 0.7 joules impact (equivalent to 0.25kg mass dropped from 280mm above the surface) |
| IK06 | protected against 1 joules impact (equivalent to 0.25kg mass dropped from 400mm above the surface) |
| IK07 | protected against 2 joules impact (equivalent to 0.5kg mass dropped from 400mm above the surface) |
| IK08 | protected against 5 joules impact (equivalent to 1.7kg mass dropped from 300mm above the surface) |
| IK09 | protected against 10 joules impact (equivalent to $5.0 kg$ mass dropped from $200 mm$ above the surface) |
| IK10 | protected against 20 joules impact (equivalent to 5.0kg mass dropped from 400mm above the surface) $$ |

protected against 0.14 joules impact (equivalent to 0.25kg mass dropped from 56mm

protected against 0.2 joules impact (equivalent to 0.25kg mass dropped from 80mm